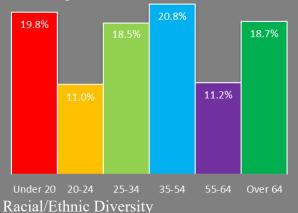
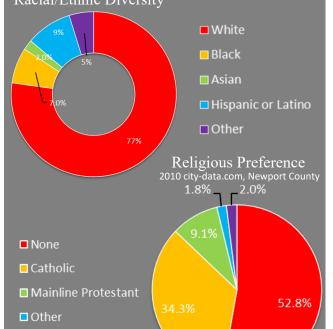


Newport Statistics
Population: 24,697
Median Family Income: \$96,161
Median Home Value: \$495,000
Median Rent: \$1,326
Poverty Rate: 14.4%
Crime Rate: 205.4
US Average is 270.6 (2019, city-data.com)

Age Demographics Median age: 35.6





■ Evangelical Protestant

Newport, Rhode Island is a seaside city on Aquidneck Island in Newport County. The city offers scenic surroundings, a high quality of life, and excellent education systems but only 11% of the people identify as Protestant.

Constantly ranked as the most secular, post-Christian region

of the country, New England has both great needs and great opportunities. You cannot travel far without seeing a simple white church. There's one in nearly every New England town. These iconic landmarks are reminiscent of a time when the gospel of Christ permeated every aspect of life. Now many of those church buildings are homes to offices,



exhibit halls, or restaurants, or at best house small congregations who may or may not ever hear the message of God's grace.

The New England Church Planting Network is committed to seeing the gospel thrive once again in Newport, Rhode Island and throughout New England.





## Highlights

Located in Narragansett Bay,
approximately 33 miles southeast
of Providence, 74 miles south of Boston,
and 180 miles northeast of New York
City

Home of Salve Regina University, a private
Catholic university of about 2700
students

Home of the US Naval War College and the Naval Undersea Warfare Center which is the largest employer in the area

Presidents Kennedy and Eisenhower both made Newport the sites of their "Summer White Houses" during their years in office

#### Education

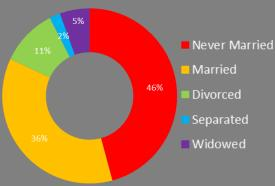
(population over age 25)

94% High School Grad or higher

32% Bachelor's Degree

22% Graduate or Professional

#### Marital Status



# Family Type

Married Couple Household	34%
Male Household, no spouse present	6%
Female Household, no spouse present	16%
Householder Alone	39%
Cohabitating Couple Household	6%

### Candidate Strengths

- Loves and trusts God far more than he loves or trusts anyone or anything else
- Intentional in evangelism and cares deeply about relationships
- Desire to put down roots and equip people for ministry
- A strong preacher Bible is taught clearly, wholly, compellingly, and is applied to life

### Support

- The Network offers years of ministry experience in New England, resources, and training to develop leaders and support the church planting effort
- Prayer support through the Network

### **Imagine**

A church that leads people into a growing relationship with Jesus Christ and equips them to give their lives away for the cause of Christ and the glory of God

A church that actively, intentionally, wisely and faithfully seeks to plant other churches in our community, region and world

#### Contact:

Contact: Rick Hollen director@necpn.org

